

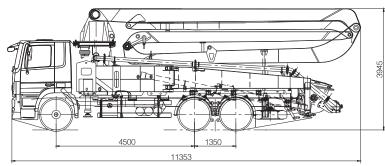
# 40X-5RZ

# TRUCK-MOUNTED CONCRETE PUMP

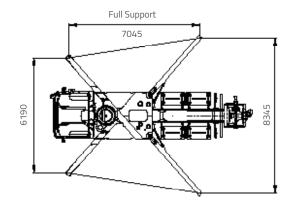
Placing boom Pumping unit Driven by Chassis B5RZ 40 PU1607 Gearbox PTO 3/4 axles

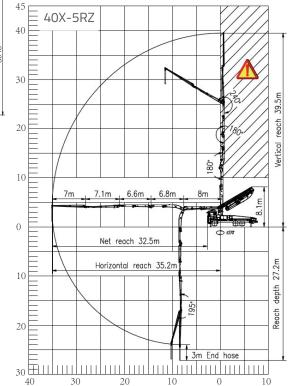


## Dimensions, Reach Information Diagram, Support



Dimensions varying according to truck assembly





ZOOMLION 40X-5RZ

# ZOOMLION

# 40X-5RZ

#### **Main Feature**

- Boom intelligent damping technology: The soft control of booms in starting, slewing and stopping reduces the impacting vibration of booms and therefore makes the vehicle operate more stably, reliably and safely.
- Accurate pumping control technology(APC):Great leap of pumping accuracy and adaptability, improving pump efficiency.
- Adaptive concrete material pumping technology: Improve pumping control system for poor concrete with segregation and big viscosity, and auto-adaptive pumping mode, reducing the block rate by more than 50%.
- Dual-pump and dual-loop hydraulic system: Less hydraulic impact, High efficiency, Low failure rate.
- Three-stage fault diagnosis: boot self-check, process self-chec and shutdown detection is adopted to realize the overall control of the product's health condition.
- Long life wearing parts: Reduce working cost remarkably. Continuously improve wearing part's life by using new material, new process and new designing.

#### **Standard Equipment**

- Compact in design, 40m pump mounted on 3-axles truck.
- Efficient pump unit, ideal for long time use.
- Agile placing boom with 5 arms with unfolding height 8.1m only, which gives a wide work range.
- Proportional radio controls with two speeds boom movement, automatic frequency scanner.
- Double thickness concrete pipes hardened.
- Centralized lubrication system for pumping unit.
- Hard carbide wear plate and cutting ring for PU pumping units.
- Fiberglass hopper covering.
- Use & Maintenance Manuals.
- Spare parts and service Manual.

#### Optional

- Chassis brand : Mercedes-Benz, Sinotruk, FAW ect.
- Other configuration on demand.

### TRUCK-MOUNTED CONCRETE PUMP

Placing boom	B5RZ 40
Pumping unit	PU1607
Driven by	Gearbox PTO
Chassis	3/4 axles

#### **Placing Boom Technical Data**

I	Model		40X-5RZ
Pipeline diameter		mm	125
Maximum vertical	reach	m	39.5
Maximum horizon (from center of sle		m	35.2
Minimum unfoldir	ng height	m	8.1
Section numbers			5
1st section	Length	mm	8000
	Opening angle		90°
2nd section	Length	mm	6820
	Opening angle		180°
3rd section	Length	mm	6550
	Opening angle		180°
4th section	Length	mm	7130
	Opening angle		240°
5th section	Length	mm	7000
	Opening angle		195°
Rotating angle			±270°
End hose lenght		m	3

#### **Pumping Unit Technical Data**

Model		PU1607
Maximum theorical output	m³/h	160/100
Maximum pressure on concrete	bar	70/110
Conc. cylinders (diam. x stroke)	mm	230x2100
Concrete hopper capacity	L	600
Hydraulic circuit		Open



### Zoomlion Heavy Industry Science & Technology Co.,Ltd.

Add: No.677, Lugu Road, Zoomlion Industrial Park, Changsha, Hunan, China, 410205

Copyright®2019 Zoomlion. All rights reserved. Reproduction and copying of any part of contents is not allowed for any purposes without Zoomlion's approval.